

# Government of India Ministry of Social Justice and Empowerment Department of Social Justice and Empowerment

# Meeting of Central Steering-cum-Monitoring Committee(CSMC) Pradhan Mantri Adarsh Gram Yojana(PMAGY)

# PRADHAN MANTRI ADARSH GRAM YOJANA (PMAGY)



#### PMAGY - BACKGROUND



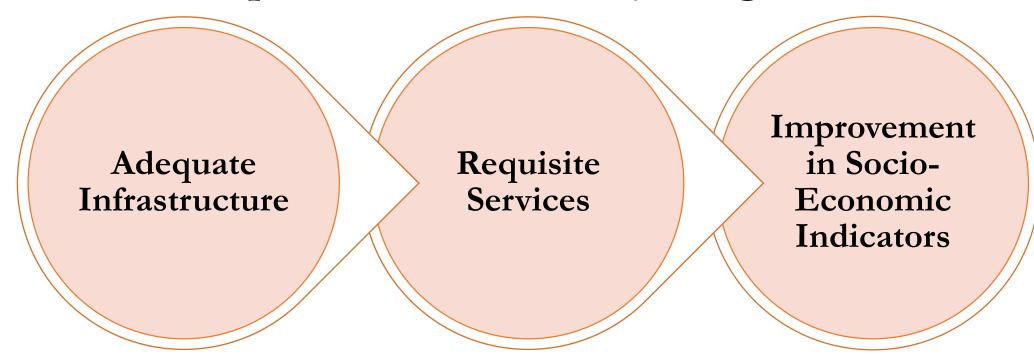




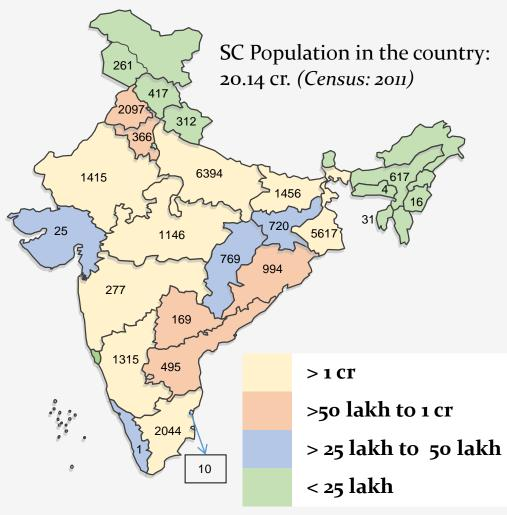
- Earlier initiatives taken for development of SCs
  - Yielded some positive outcomes
  - Narrowed gap between SCs and rest of the population
  - No framework for focussed & sustainable interventions for SC families
  - Were individual centric, thus integrated development of SC habitations not taken up
- In this backdrop & to enable an area based development approach, Pradhan Mantri Adarsh Gram Yojana (PMAGY) launched on a Pilot basis in 2009-10
  - 1000 villages taken up in 5 States
- The Scheme was further expanded in 2014-15 (Phase I)
  - 1500 villages taken up in 11 States
- ➤ Major revamping of Scheme guidelines undertaken in October, 2018
  - Since then, 7396 villages taken up in 24 States so far
  - 2150 more villages in 10 States also selected for implementation

#### **OBJECTIVES**

# To provide in SC majority villages



#### AREA OF FOCUS: INTEGRATED DEVELOPMENT OF All SC MAJORITY VILLAGES BY 2024

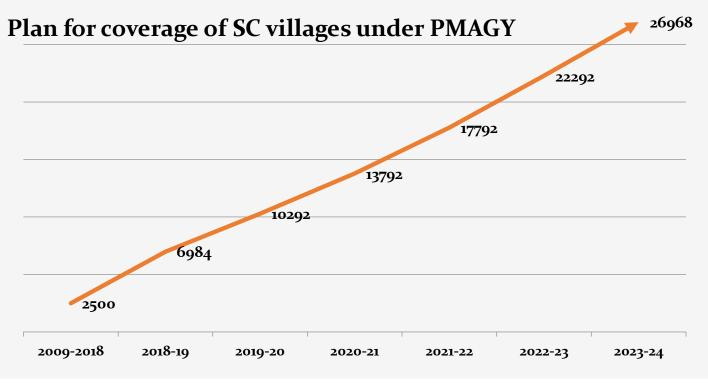


State-wise distribution of SC Population & No. of SC majority villages

#### **SC** Majority Villages-Demography

Population	No. of Villages	Total Population	SC Population
> <b>50% &amp;</b> ≥ <b>500</b>	26968	3.8 cr	2.5 CT
>40% & ≥ 500	49077	7.6 cr	4.2 Cr

PM Adarsh Gram Yojana revamped in Oct 2018:



#### AREA OF FOCUS: PRADHAN MANTRI ADARSH GRAM YOJANA - CONVERGENCE

- > 50 socio-economic indicators identified in 10 critical domains
- For socio-economic well being of all
- Convergence with (18) Min./Deptt.
- Critical Gap-funding from MoSJE
- ➤ Implementation Structures : Put in position to enable convergence
- End to end computerisation:
   Household survey to preparation of
   Village Plan to monitoring
   (<a href="http://pmagy.gov.in/">http://pmagy.gov.in/</a>)



# DOMAINS OF SOCIO-ECONOMIC INDICATORS



Drinking Water & Sanitation



Electricity & Clean Fuel



Education



Agricultural Practices etc.



Health and Nutrition



Financial Inclusion



Social Security



Digitization



Rural Roads & Housing



Livelihood & Skill Development



#### STEERING-CUM-MONITORING COMMITTEE - COMPOSITION

- Secretary(SJ&E) Chairperson
- Representative of the following Ministries/Departments(Not below the rank of Jt. Secy) (i) NITI Aayog, (ii)D/o Financial Services, (iii) D/o Exp. (iv) D/o RD (v) M/o DWS (vi) M/o WCD (vii) D/o HE (viii) D/o SE&L (ix) M/o Agri (x) M/o H&FW (xi) M/o PR (xii) M/o Power (xiii) M/o WR (xiv) D/o Tel and (xv) NCSC
- ➤ Head/Nodal Officer of the National Technical Resource Support Institution
- > Two experts and two social workers working in the field of SC welfare
- > Joint Secretary (in charge PMAGY), M/o SJ&E,- Member Secretary.

#### Role of CSMC

# Steering-cum-Monitoring

Address day-to-day broad policy issues and ensure convergence in implementation of the Scheme

Monitor implementation of the Scheme

Issue supplementary implementation guidelines from time to time

Steering-cum-Monitoring Committees to meet once every quarter but not less than twice in a year

#### COMPONENTS OF THE SCHEME

#### Convergence

- Convergence of existing Central as well as State Schemes
- To bridge development deficit vis-à-vis Monitorable Indicators identified through baseline data/Need Assessment

#### Gap-filling

- To carry out infrastructure developmental work which otherwise cannot be done through convergence
- An amount of Rs.20.00 lakh per village is being provided as Central Assistance for this purpose

# **EXPENDITURE STATUS**

(In Rs. Crore)

Year	Budget Estimate	Revised Estimate	Expenditure	
Up to 2013-14	_	_	201.00	
2014 -15	30.00	30.00	30.00	
2015 -16	200.00	200.00	195.82	
2016 -17	90.00	50.00	62.68	
2017 -18	40.00	40.00	39.00	
2018 -19	70.00	140.00	167.876	
2019 -20 (up to 11-02-2020)	390.00	718.00	389.00	
2020 -21	700.00	_	-	

## **PMAGY: IMPLEMENTATION SINCE 2018-19**

Fund: 103.979 Cr

Released: 52.112Cr

Fund: 37.212 Cr

Released: 17.644 Cr

·				
J&K	PUNJAB	UTTAR PRAD	ESH HARYA	NA
Villages: 261	Villages: 372	Villages: 1377	Villages: 223	
Fund: 54.288 Cr	Fund: 83.019 Cr	Fund: 283.571 Ci	Fund: 46.641	Cr
Released: 27.904	Cr Released: 37.09	Released: 142.15	4 Cr Released: 21.6	76 Cr
MADHYA PRADE	SH HIMACHAL	GUJARAT		
Villages: 681	Villages: 177	Villages: 25	- S	
Fund: 134.345 Cr	Fund: 37.024 Cr	r Fund: 5.20 Cr		>
Released: 71.6080	Cr Released: 18.86	Released: 2.60 Cr		a a
CHHATTISGAR	H UTTARAKHAI	ND RAJASTHAN	The case of the	and the second
Villages: 243	Villages: 191	Villages: 522	S. E. Carrier	525
Fund: 49.454 Cr	Fund: 40.352 Cr	Fund: 108.576 Ci		
Released: 25.639	Cr Released:20.450	6Cr Released: 55.222	Cr	
MAHARASHTR	A		A E	
Villages: 207			· Person	
Fund: 43.056 Cr			المحر ( الم	
Released: 21.772	Cr			
	KARNATAKA	ANDHRA PRADESH	TELANGANA	TAMIL NADU
	Villages: 513	Villages: 183	Villages: 153	Villages: 477

Fund: 32.735 Cr

Released: 15.518 Cr

Fund: 99.216 Cr

Released: 50.438 Cr

			Relea	sed: 0.416	
	DIHAD			MANIDIID	
		BIHAR		MANIPUR	
	Villages: 616		Villages: 12+4=16		
	Fund: 128.128 Cr		Fund	Fund: 3.328Cr	
	Released: 65.136 Cr		Released: 1.68 Cr		
KERALA		PUDUCHER	RY		
Villages: 2		Villages: 10			
Fund: 0.416 Cr		Fund: 2.08 Cr			
Released: 0.212		Released: 1.04 Cr			

**ASSAM** 

Villages: 375

Villages: 30

Villages: 4

Fund: 0.832 Cr

Fund: 6.448 Cr

Released: 3.22 Cr

**MEGHALAYA** 

Fund: 81.465 Cr

Released: 33.798 Cr

**TRIPURA** 

# PMAGY — Progress in Villages selected since 2018-19

S1	Parameters	Status
1.	No. of States/Districts covered under PMAGY	24/524
2.	No. of Villages covered	7,396
3.	No. of States still not using the PMAGY Portal	<u>3</u>
4.	No. of Districts where initial mobilization started	346
5.	No. of Villages where initial mobilization initiated	3,989
6.	No. of Villages where assessment of infrastructure requirement started	2,799
7.	No. of Villages where assessment of infrastructure requirement completed	1,320
8.	No. of HH where Household Survey started	8,74,135
9.	No. of HH where Household Survey completed	8,53,144
10.	No. of Draft VDP Generated	1,232
11.	No. of VDPs approved by DLCC	88
12.	No. of works identified for execution	48,505
13.	Total Estimated value of the works selected	Rs. 1661.62 Crores
14.	No. of beneficiaries identified for intervention under the scheme	33,07,038
15.	Beneficiaries requirement mapped with the Schemes	18,94,347
16.	No. of beneficiaries provided with the services	Not Reported

#### STATUS OF IMPLEMENTATION:

#### BETTER PERFORMING STATES

#### **ANDHRA PRADESH**

- ➤ 183 villages selected
- Central Assistance amounting to Rs.17.644 Cr. released
- ➤ States have been allowed to implement scheme in 07 Villages selected in 2014-15 but the project could not be started due to State bifurcation
- Central Assistance of Rs. 1.47 cr was released for 07 villages (2014-15)
- > State has started the survey in 14041 HHs in 131 villages/GPs.
- > UC of Rs. 1.47 cr. is due
- > Updated progress pmagy.gov.in

#### **CHHATTISGARH**

- ➤ 243 villages selected
- > Central Assistance amounting to Rs.25.64 cr. released
- > State has started the survey in 67145 HHs in 233 villages/GPs
- > 59 draft VDP generated and 01 approved by DLCC
- > UC not due
- > Updated progress pmagy.gov.in

# **GUJARAT**

- ≥25 villages selected
- Central Assistance amounting to Rs.2.60 cr. released
- State has started the survey in 3318 HHs in 25 villages/GPs
- ►VDP generated: Nil
- >UC not due
- >Updated progress pmagy.gov.in

#### HIMACHAL PRADESH

- ►177 villages selected
- Central Assistance amounting to Rs.18. 86 cr. released
- State has started the survey in 9563 HHs in 104 villages/GPs
- ➤ 34 VDP generated & 31 approved by DLCC
- >UC not due
- >Updated progress pmagy.gov.in

# **JHARKHAND**

- ≥267 villages selected
- Central Assistance amounting to Rs.18.52 cr. released
- State has started the survey in11931 HHs in 101 villages
- > 02 VDP generated but none approved by DLCC
- >UC of Rs.11.90 cr. is due
- >Updated progress pmagy.gov.in

#### **KARNATAKA**

- ≥513 villages selected
- Central Assistance amounting to Rs.52.11 cr. released
- State has started the survey in 32041 HHs in 332 villages/GPs
- ►VDP generated: Nil
- >UC of Rs.2.11 cr. is due
- >Updated progress pmagy.gov.in

#### MADHYA PRADESH

- ►681 villages selected
- Central Assistance amounting to Rs.71.61 cr. released.
- State has started the survey in 59575 HHs in 445 villages/GPs
- ▶152 VDP generated, but only 6 are approved by DLCC
- >UC not due
- >Updated progress pmagy.gov.in

#### **MANIPUR**

- ≥16 villages selected
- Central Assistance amounting to Rs.1.68 cr. released.
- State has started the survey in 847 HHs in 11villages
- ►VDP generated: Nil
- >UC not due
- >Updated progress pmagy.gov.in

#### **ODISHA**

- ►471 villages selected
- Central Assistance amounting to Rs.29.75 cr. released.
- State has started the survey in 9518 HHs in 265 villages
- > 01 VDP generated, but not approved by DLCC
- >UC of Rs.29.79 cr. are due
- >Updated progress pmagy.gov.in

#### **PUDUCHERRY**

- ≥10 villages selected
- Central Assistance amounting to Rs.1.04 cr. released.
- >UT has Started the survey in 02 HH only
- >UC not due
- >Updated progress pmagy.gov.in

# **PUNJAB**

- ≥372 villages selected
- Central Assistance amounting to Rs.37.10 cr. released.
- State has started the survey in 9234 HHs in 217 villages
- ➤ 18 VDP generated and 16 approved by DLCC
- >UC of Rs.0.84 cr. is due
- >Updated progress pmagy.gov.in

# RAJASTHAN

- ► 522 villages selected
- Central Assistance amounting to Rs.55.22 cr. released.
- State has started the survey in 95767 HHs in 459 villages
- ➤ 158 VDP generated, but only 06 approved by DLCC
- >UC not due
- >Updated progress pmagy.gov.in

#### **TELANGANA**

- ➤ 153 villages selected
- Central Assistance amounting to Rs.15.518 Cr. released
- ➤ States have been allowed to implement scheme in 06 Villages selected in 2014-15 but the project could not be started due to State bifurcation
- Central Assistance of Rs. 1.26 cr was released for 06 villages
- > State has started the survey in 781 HHs in 43 villages/GPs
- ➤ Only 01 VDP generated
- > UC is due for Rs. 1.26 cr.
- > Updated progress pmagy.gov.in

#### **TRIPURA**

- ≥30 villages selected
- Central Assistance amounting to Rs.3.22 cr. released.
- State has started the survey in 27915 HHs in 30 villages/GPs
- > 26 VDP generated, but only 8 approved by DLCC
- >UC not due
- >Updated progress pmagy.gov.in

#### **UTTAR PRADESH**

- ►1377 villages selected
- Central Assistance amounting to Rs.142.15 cr. released
- State has started the survey in 512792 HHs in 1366 villages /GPs
- ▶781 VDP generated, but only 20 approved by DLCC
- >UC of Rs.1.39 cr. is due
- >Updated progress pmagy.gov.in

## CONSOLIDATED PROGRESS- State-wise

State/UT	No. of	Initial mobilization	Infrastructure	HH survey	Draft VDP	Due CA
	Villages	started	Assessment	started	Prepared/approved	(2 <sup>nd</sup> Ins.)
			started			(Rs. in Cr)
UP	1377	1366	1277	515490	781/20	141.418
Tripura	30	30	30	27923	26/08	3.228
Telangana	153	43	39	945	1/0	17.217
Rajasthan	522	459	413	97907	158/06	53.354
Punjab	372	217	53	12164	18/16	40.278
Puducherry	10	10	9	7550	0/0	1.040
Odisha	471	265	50	9946	01/0	59.173
Manipur	16	11	9	1883	0/0	1.648
MP	681	445	352	61143	152/06	62.737
Karnataka	513	332	132	37790	0/0	51.867
Jharkhand	267	101	50	12931	2/0	32.219
HP	177	104	68	9834	34/31	18.160
Gujarat	25	25	25	3321	0/0	2.600
Chhattisgarh	243	233	196	67155	59/1	23.815
AP	183	131	55	14042	0/0	19.568

#### **EXPECTED ACTION BY STATES**

- Release the Admin Expenses to Districts/Implementing Agencies immediately, if not done.
- >States to initiate the survey work of remaining villages
- Finalize the VDP and get these approved by **Gram Sabha** and DLCC
- Release the entire Gap-filling funds to Implementing Agencies in one go
- Start reporting the monthly progress on PMAGY Portal

# STATUS OF IMPLEMENTATION SLOWER PERFORMING STATES

#### **ASSAM**

- ≥375 villages selected
- Central Assistance of Rs.33.80 cr. released
- >State has not reported the progress
- >UC is not due
- >Updated progress pmagy.gov.in

#### **BIHAR**

- ►616 villages selected
- Central Assistance amounting to Rs.65.14 cr. released
- >State has not reported any progress
- >UC is not due
- >State is yet to approve implementation of Scheme in the State
- >Updated progress pmagy.gov.in

# JAMMU & KASHMIR

- ≥261 villages selected
- Central Assistance amounting to Rs.27.90 cr. released.
- >State has not reported the progress
- >UC not due
- >Updated progress pmagy.gov.in

#### **MAHARASHTRA**

- ≥207 villages selected
- Central Assistance amounting to Rs.21.77 cr. released.
- >State has not reported the progress
- >UC is not due
- >Up dated progress pmagy.gov.in

#### **HARYANA**

- ► 223 villages selected
- Central Assistance amounting to Rs.21.676 cr. released
- State has started the survey in 1720 HHs in 60 villages/GPs
- ►VDP generated: Nil
- >UC of Rs.0.53 cr. is due
- >Updated progress pmagy.gov.in

#### **KERALA**

- >01 village (two GPs) selected
- Central Assistance amounting to Rs.0.212 cr. released
- State has started the survey in 56 HHs in 01 GPs
- ►VDP generated: Nil
- >UC not due
- >Updated progress pmagy.gov.in

#### **MEGHALAYA**

- ≥04 villages selected
- Central Assistance amounting to Rs.0.416 cr. released.
- >State has not reported the progress
- >UC not due
- >Updated progress pmagy.gov.in

#### TAMIL NADU

- ►477 villages selected
- Central Assistance amounting to Rs.50.44 cr. released.
- >State has not reported the progress
- >UC not due
- >Updated progress pmagy.gov.in

#### **UTTRAKHAND**

- ►191 villages selected
- Central Assistance amounting to Rs.20.46 cr. released.
- State has started the survey 108 villages
- >House Hold Data not updated in the Portal
- ➤ VDP generated: Nil
- >UC not due
- >Updated progress pmagy.gov.in

#### EXPECTED ACTION AT STATE LEVEL

Identification of Nodal Officer & Programme Director at State level

Constitution of Advisory, Steering-cum-Monitoring & Convergence Committees at State level

Identification of Institutions for Technical Resource Support

Training of State & District level functionaries

Release of Admn. funds to the Districts for initiating programme

Regular monitoring & submission of progress reports

Sending proposal for 2<sup>nd</sup> round of funds when sufficient progress achieved

#### EXPECTED ACTION AT DISTRICT LEVEL

- Nomination of Programme Director at District level
  - Constitution of PMAGY Convergence Committees at District/Village level
  - Arranging Capacity Building training and awareness generation
  - Need Assessment, collection of data for socio-economic indicators
- Handholding villages for VDP preparation, VDP approval
- Action plan for implementation of works under VDP
- Release of funds to line departments and Gram panchayats
- Regular Monitoring & Meetings of District/Village Level convergence committees
  - Involve Private Sector for socio-economic and equitable development

#### DECISION REQUIRED BY CSMC

CSMC may consider approving release of 2<sup>nd</sup> and final installment of funds in respect of 15 States which have progressed significantly (detailed at next slide)

To evolve the road map for effective convergence of Schemes in selected villages

# Number of villages for which 2<sup>nd</sup> Instalment proposed

Sl. No.	State/UT	No. of Villages	Due CA (2 <sup>nd</sup> Ins.) (Rs. in Cr)
1	Uttar Pradesh	1377	141.418
2	Tripura	30	3.228
3	Telangana	153	17.217
4	Rajasthan	522	53.354
5	Punjab	372	40.278
6	Puducherry	10	1.040
7	Odisha	471	59.173
8	Manipur	16	1.648
9	Madhya Pradesh	681	62.737
10	Karnataka	513	51.867
11	Jharkhand	267	32.219
12	Himachal Pradesh	177	18.160
13	Gujarat	25	2.600
14	Chhattisgarh	243	23.815
15	Andhra Pradesh	183	19.568

Total Number of villages: 5040



SL	Ministry/Dept.	Name of Scheme	Monitorable Indicator	Beneficiaries Identified
1	Department of Land Resources	Integrated Watershed Development Programme	<b>7.3.</b> Wants to adopt Watershed management practices	49171
2	Department of Rural Development, M/o RD	PMAY-G	<b>5.3.</b> Households living in Kachcha/unsafe houses	160142
3	Department of Rural Development, M/o RD	National Rural Livelihood Mission	10.3. Households wish to become a member of any SHG	47730
4	Department of Rural Development, M/o RD	National Social Assistance Scheme	<b>4.2</b> . Eligible persons not provided with Old Age Pension	35247
5	Department of Rural Development, M/o RD	National Social Assistance Scheme	<b>4.1</b> . Eligible women not provided with Widow Pension	12820
6	Department of Rural Development, M/o RD	National Social Assistance Scheme	<b>4.3</b> . Eligible persons not provided with Disability Pension	6136

SL	Ministry/Dept.	Name of Scheme	Monitorable Indicator	Beneficiaries Identified
	Department of Social Justice & Empowerment	Higher Education	<b>2.5</b> . Children (18-23 years), both boys and girls, not attending post higher secondary education	35920
	Department of Social Justice & Empowerment	Post-Matric Scholarship	<b>2.7</b> . SC children (out of those pursuing post matric education and eligible) not receiving postmatric scholarship	6371
	Ministry of Agriculture & Farmers' Welfare	Soil Health Card Scheme	<b>7.1</b> . Eligible farmers wish to avail Soil Health Card	129509
10	Ministry of Agriculture & Farmers' Welfare	Paramparagat Krishi Vikas Yojna (PKVY)	<b>7.2.</b> Wants to adopt organic farming	52262
11	Ministry of Commerce & Industries	Priority Sector Lending/Startup India	<b>10.2</b> . Eligible youth who wish to avail bank loans	72178
12	Ministry of Drinking Water and Sanitation	Swachh Bharat Mission- Gramin	<b>1.3</b> . Households not having Individual Household Latrines (IHHLs)	116896

SL	Ministry/Dept.	Name of Scheme	Monitorable Indicator	Beneficiaries Identified
13	Ministry of Electronics & Information Technology	PMG-DISHA	<b>9.3</b> . Eligible persons who are digitally illiterate	68822
14	Ministry of Finance - DFS	Pradhan Mantri Suraksha Bima Yojana	<b>8.3</b> Lligible persons to be covered under Pradhan Mantri Suraksha Bima Yojana (PMSBY)	253622
15	Ministry of Finance - DFS	Pradhan Mantri Jeevan Jyoti Bima Yojana	<b>8.4</b> Lligible personsto be covered under Pradhan Mantri Jeevan Jyoti Bima Yojana (PMJJBY)	201473
16	Ministry of Finance - DFS	Pradhan Mantri Jan Dhan Yojana	<b>8.2.</b> Households not having account in Banks/Post Office	64438
17	Ministry of Health and Family Welfare	PMJAY (Ayushman Bharat)	<b>3.1.</b> Eligible households not covered under any Health Protection Scheme	184860
18	Ministry of Health and Family Welfare	NRHM	<b>3.10.</b> Persons with communicable diseases not getting treatment as per protocol	4943

SL	Ministry/Dept.	Name of Scheme	Monitorable Indicator	Beneficiaries Identified
19	Ministry of Health and Family Welfare	INDRADHANUSH	<b>3.6. F</b> ull immunization of children (< 1 year) not done	3378
20	Ministry of Health and Family Welfare	Janani Suraksha Yojana	<b>3.4</b> . Non-institutional deliveries in the village during the last one year	1788
21	Ministry of Human Resource Development	Samagra Shiksha Abiyan	<b>2.1</b> . Children (6-10 years), both boys and girls, not attending primary schools	27528
22	Ministry of Human Resource Development	Samagra Shiksha Abiyan	<b>2.4</b> . Children (16-17 years), both boys and girls, not attending higher secondary school	14963
23	Ministry of Human Resource Development	Pre-Matric Scholarship	<b>2.6</b> . SC children (out of those attending school & eligible) not receiving prematric scholarship	14351
24	Ministry of Human Resource Development	Samagra Shiksha Abiyan	<b>2.2</b> . Children (11-13 years), both boys and girls, not attending middle school	13633
25	Ministry of Human Resource Development	Samagra Shiksha Abiyan	<b>2.3</b> . Children (14-15 years), both boys and girls, not attending secondary school	12231

SL	Ministry/Dept.	Name of Scheme	Monitorable Indicator	Beneficiaries Identified
	Ministry of Petroleum and Natural Gas	UJJAWALA	<b>6.4</b> . Households eligible for Gas connection under UJJWALA	70645
27	Ministry of Power	SAUBHAGYA	<b>6.2</b> . Households not having electricity connection	76538
28	Ministry of Power	UJALA	<b>6.3</b> . Households which are not using at least one LED bulb	45557
	Ministry of Skill Development and Entrepreneurship	Pradhan Mantri Kaushal Vikas Yojana	<b>10.1</b> . Eligible youths identified for skill development programs	77555
30	UIDAI		<b>8.1 .</b> Village population (> 5 years) not having Aadhaar	42639

SL	Ministry/Dept.	Name of Scheme	Monitorable Indicator	Beneficiaries Identified
	Ministry of Women & Child Development	ICDS	<b>3.7.</b> Underweight children (0-5 years) in the village	9316
	Ministry of Women & Child Development	ICDS	<b>3.3</b> . Pregnant women who are severely anaemic	3909
	Ministry of Women & Child Development	ICDS	<b>3.5</b> . Low birth weight children born during the last one year	1443
	Ministry of Women & Child Development	ICDS	<b>3.9</b> . Children (< 1 year) died during the last one year	567
	Ministry of Women & Child Development	ICDS	<b>3.8.</b> Number of pregnant women died during the last one year	371

# THANK YOU